







2016 Annual Report

Photos taken at the Gilmore Car Museum, during the ATPA/MAVTI Fall Conference, 2016.



Auto Theft Prevention Authority (ATPA) 2016 Annual Report

TABLE OF CONTENTS

Board of Directors	1
Letter from the Chair	2
History and Overview	3
ATPA Financial Statement	4
ATPA Grantees	5
ATPA Grant Performance	6
Motor Vehicle Theft Data	7
ATPA Teams Motor Vehicle Theft Data	8
Top Ten States for Motor Vehicle Theft	9
Top Ten Most Stolen Motor Vehicles in 2015	10
ATPA Success Stories	11-12
ATPA Public Relations	13
Lock It or Lose It	14
What to Know When Buying or Selling a Motor Vehicle	15
Insurance Companies Assessments Received in 2016	16

2016 Board of Directors

Director, Michigan State PoliceCol. Kriste Kibbey Etue, Chair

Representing Law Enforcement Officials

Chief Curtis Caid Livonia Police Department

Undersheriff Michael McCabe Oakland County Sheriff's Office

Representing Purchasers of Automobile Insurance

Monsignor Russell Kohler (Served through January 5, 2016)

Most Holy Trinity Church, Detroit

Mr. Patrick Joseph Dolan (Served through November 3, 2016) National Representative, American Federation of Government Employees

Representing Automobile Insurers

Mr. Fausto Martin
Vice President and Chief Claims Officer, Auto Club Group

Mr. William Jamnik (Served through November 4, 2016) Vice President, Michigan Millers Mutual Insurance Company

Michigan Auto Theft Prevention Authority

Michigan State Police 7150 Harris Drive Dimondale, Michigan 48821

Phone: 517-284-3207 · FAX: 517-284-3217 www.michigan.gov/atpa



STATE OF MICHIGAN DEPARTMENT OF STATE POLICE LANSING

RICK SNYDER GOVERNOR COL. KRISTE KIBBEY ETUE DIRECTOR

To the Governor and Honorable Members of the Michigan Legislature:

On behalf of the Board of Directors and staff of the Michigan Automobile Theft Prevention Authority (ATPA), it is a pleasure to present the 2016 Annual Report, which shows motor vehicle thefts declined by 1.9 percent in 2015 and 56 percent over the last ten years.

The ATPA's success in the battle against motor vehicle theft is the direct result of the dedication and efforts by law enforcement teams, prosecutors' offices, and non-profit organizations funded through the ATPA. These highly-motivated individuals often go above and beyond the call of duty to recover stolen vehicles and arrest those responsible. As you read the success stories contained in this report, you will find many instances where grantees worked collaboratively to solve crimes.

Some highlights of the report are as follows:

- Michigan motorists are saving \$77 per insured vehicle as a result of lower thefts.
- In fiscal year (FY) 2016, the ATPA teams conducted 1,819 arrests and were involved in the recovery of 3,614 vehicles or parts, with an estimated value of \$38 million.
- Since its inception in 1986, the ATPA has reported a total of 68,304 arrests and recovered 100,676 vehicles and parts worth an estimated \$863 million.
- In FY 2016, the return on investment of the ATPA funds was \$7.47 for every \$1 spent.

In FY 2016, 12 teams (consisting of 32 law enforcement agencies), four prosecutors' offices, and four non-profit organizations received ATPA grant funding. These grantees continue to make motor vehicle theft prevention a high priority. Without the steadfast commitment of local, county, and state participants in this program, the ATPA would not be successful in reducing motor vehicle thefts throughout the state of Michigan.

Sincerely,

DIRECTOR

History and Overview

WHAT IS THE AUTO THEFT PREVENTION AUTHORITY?

In the mid-1980s, Michigan had the highest motor vehicle theft rate in the nation. Members of the Michigan Anti-Car Theft (ACT) Campaign Committee developed a concept that would combine the efforts of law enforcement, communities, and businesses against motor vehicle theft.

In 1986, Michigan's Governor and the Legislature decided to try the ACT committee's idea. So began one of Michigan's most effective weapons against the crime of motor vehicle theft, the ATPA.

The ATPA was established with a sunset provision that automatically abolished the program unless it was renewed by the Legislature. The purpose of the sunset was to ensure that the program, created as an experiment in law enforcement, was doing its job as intended.

In 1992, the Governor and Legislature agreed the ATPA should become a permanent state authority, housed under the auspices of the Michigan State Police (MSP). The legislation was overwhelmingly passed in both the House and Senate.

HOW IT WORKS:

The ATPA is funded by an annual \$1 assessment on each insured motor vehicle, plus interest earned by investing those funds.

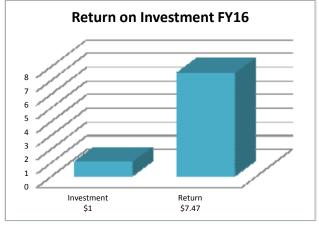
It is governed by a seven-member board of directors appointed by the Governor, which includes representatives of law enforcement, automobile insurers, and consumers of motor vehicle insurance. The board is chaired by the Director of the Michigan State Police.

Each state fiscal year, the board awards grants to law enforcement agencies, prosecutors' offices, and non-profit organizations. These grant programs provide four main functions: investigation, apprehension, prosecution, and prevention.

Finally, the ATPA board members and staff are involved in long-range planning. Regular meetings provide updated goals and objectives for fighting motor vehicle theft.

IMPACT ON MOTORISTS:

According to the National Association of Insurance Commissioners, in 2015, Michigan motorists saved \$77 per insured motor vehicle as a result of lower motor vehicle thefts. The return on investment of ATPA funds for FY16 was \$7.47 for every \$1 spent.



ATPA Financial Statement

AUTOMOBILE THEFT PREVENTION AUTHORITY (ATPA) FINANCIAL STATEMENT

Michigan State Police

Schedule of Sources and Disposition of Authorizations and Changes in Balances

Fiscal Year (FY) Ending September 30, 2016

SOURCES

Insurance Company Assessments \$6,384,606
Interest on Investments \$13,293

Offsets of Revenue-Civil Service Assessment (\$11,181)

\$6,386,718

DISPOSITION

 Grantee Expenditures
 \$5,460,691

 Office Operations
 \$604,665

 \$6,065,356

Excess of Sources Over (Under) Disposition \$321,362
Beginning Balances \$1,392,634

TOTAL UNEXPENDED AND UNRESTRICTED BALANCES

\$1,713,996

Note 1: a. Reporting Entity

The above financial schedule reports the results of the financial transactions of the ATPA for FY 2016. The ATPA's operations are accounted for in the state's general fund and are reported in the Michigan Comprehensive Annual Financial Report.

The Michigan Comprehensive Annual Financial Report provides general disclosures regarding: Summary of Significant Accounting Policies; Budgeting and Budgetary Control; State Treasurer's Common Cash; Pension Benefits; Compensated Absences; General Long-Term Obligations; Contingencies; and Other Commitments.

b. Basis of Accounting

The above financial schedule is prepared on the modified accrual basis of accounting, as explained in more detail in the Michigan Comprehensive Annual Financial Report.

The above financial schedule includes only the sources and disposition of authorizations and the changes in balances for the ATPA's general fund accounts. Accordingly, the financial schedule is not intended to constitute a complete financial presentation of either the ATPA or the general fund, in accordance with generally accepted accounting principles.

Note 2: Matching Percent

The ATPA Board of Directors increased the matching fund requirement from 40 percent to 50 percent on October 1, 2009, where it remains.

ATPA Grantees

The following law enforcement teams, prosecutors' offices, and non-profit organizations were funded by the ATPA in FY 2016.

Combined Auto Theft Team (C.A.T.T.)

Grand Rapids Police Department*
Kentwood Police Department
Wyoming Police Department

Communities Opting to Beat Rising Auto Theft (C.O.B.R.A.)

Ecorse Police Department
Hamtramck Police Department*
Highland Park Police Department

Dearborn Auto Theft Unit

Dearborn Police Department*

Detroit Fire Department - Arson Section

Detroit Fire Department*

Eastside Arresting Car Thieves In Our Neighborhoods (A.C.T.I.O.N.)

Detroit Police Department Grosse Pointe Park Public Safety* Harper Woods Police Department

Genesee Auto Theft Investigation Network (G.A.I.N.)

Flint Police Department
Flint Township Police Department
Genesee County Sheriff's Office*
Mundy Township Police Department

Macomb Auto Theft Squad (M.A.T.S.)

Clinton Township Police Department Macomb County Sheriff's Office* St. Clair Shores Police Department Sterling Heights Police Department Warren Police Department

Oakland County Auto Theft Unit (O.C.A.T.)

Detroit Police Department
Farmington Hills Police Department
Hazel Park Police Department
Oakland County Sheriff's Office*
Waterford Township Police Department

Operation Auto Recovery Team Ingham County (A.R.T.I.C.)

Lansing Police Department*

Preventing Auto Theft (P.A.T.)

Detroit Police Department*
Livonia Police Department
Oakland County Sheriff's Office
Wayne State University Police Department

South East Auto Theft Team (S.E.A.T.T.)

Detroit Police Department Michigan State Police* Redford Township Police Department Washtenaw County Sheriff's Office

Southfield Auto Theft Prevention Squad

Southfield Police Department*

Southwest Commercial Auto Recovery (S.C.A.R.)

Kalamazoo Township Police Department Michigan State Police* Van Buren County Sheriff's Office

Prosecutors' Offices

Genesee County Prosecutor's Office Macomb County Prosecutor's Office Saginaw County Prosecutor's Office Wayne County Prosecutor's Office

Non-Profit Organizations and State Departments

Bethune Community Council
Michigan Auto Vehicle Theft Investigators (M.A.V.T.I.)
Michigan Department of State
West Grand Neighborhood Organization

*Lead agency for the team.

ATPA Grant Performance

As Reported for the Period of October 1, 2015 - September 30, 2016

LAW ENFORCEMENT		ATPA Grant Award		VALUE	F	RECOVERIE	ARRESTS		
				/ehicles and Equipment Recovered	Passenger Vehicles	Other Vehicles	Parts Incidents	Motor Vehicle Thefts	Fraud
A.C.T.I.O.N.	\$	331,286	\$	5,719,249	545	7	3	123	1
C.A.T.T.	\$	315,110	\$	1,540,650	149	8	1	236	6
C.O.B.R.A.	\$	172,064	\$	925,005	103	4	0	15	6
Dearborn Auto Theft Unit	\$	116,626	\$	665,500	58	2	0	84	1
Detroit Fire Department - Arson Section	\$	69,866	\$	2,280,000	224	0	0	0	45
G.A.I.N.	\$	350,831	\$	3,185,550	298	7	0	38	0
M.A.T.S.	\$	561,154	\$	1,629,829	101	17	1	148	42
O.C.A.T.	\$	686,081	\$	3,484,570	303	71	13	237	6
Operation A.R.T.I.C.	\$	68,981	\$	1,194,242	165	3	0	42	2
P.A.T.	\$	1,263,599	\$	9,804,366	1,132	37	4	555	0
S.E.A.T.T.	\$	647,564	\$	5,069,896	209	37	9	89	56
Southfield Auto Theft Prevention Squad	\$	139,110	\$	787,901	36	1	1	46	0
S.C.A.R.	\$	317,687	\$	1,385,057	33	21	11	37	4
SUBTOTAL	\$	5,039,959	\$	37,671,815	3,356	215	43	1,650	169
PROSECUTORS	G	ATPA rant Award	\	ehicle Theft Cases	Exams Held	Exams Waived	Pre-Trial Guilty Pleas	Trials	Trial Convictions
Genesee County Prosecutor's Office	\$	86,891		55	3	43	24	0	0
Macomb County Prosecutor's Office	\$	75,193		122	11	67	126	0	0
Saginaw County Prosecutor's Office	\$	68,111		43	4	31	47	1	1
Wayne County Prosecutor's Office	\$	562,921		1,781	223	1,155	925	38	20
SUBTOTAL	\$	793,116		2,001	241	1,296	1,122	39	21
NON-PROFIT ORGANIZATIONS ATPA Grant Award			Vehicles Etched	Training Meetings	Title History	Technical Assistance	Officers Trained		
Bethune Community Council	\$	15,856		270	66	N/A	N/A	N/A	
M.A.V.T.I.	\$	70,000		N/A	N/A	N/A	44	1074	
Michigan Department of State	\$	84,713		N/A	N/A	2,464	N/A	N/A	
West Grand Neighborhood Organization		43,396		739	36	N/A	N/A	N/A	
SUBTOTAL	\$	213,965		1009	102	2,464	44	1074	
GRAND TOTAL	\$	6,047,040							

Law enforcement and prosecutors' offices have a required 50 percent local cash match. Non-profit organizations are exempt.

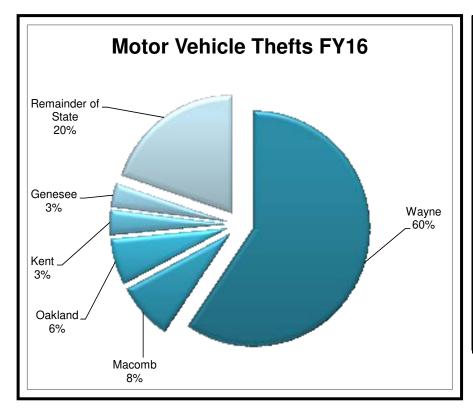
Motor Vehicle Theft Data

The following table provides data indicating Michigan thefts* have declined 56% and national thefts** have declined by 44.2% from 2005 to 2015.

Year	Michigan	% Change	National	% Change
2005	48,064	NA	1,235,226	NA
2006	49,709	3.4	1,192,809	-3.4
2007	41,510	-16.5	1,095,769	-8.1
2008	35,467	-14.6	956,846	-12.7
2009	29,647	-16.4	794,616	-17.0
2010	26,875	-9.4	737,142	-7.2
2011	25,048	-6.8	715,373	-3.0
2012	24,973	-0.3	721,053	0.8
2013	24,369	-2.4	699,594	-3.0
2014	21,557	-11.5	689,527	-1.4
2015	21,157	-1.9	707,758	2.6
% CI	nange	-56.0		-44.2

^{*}Most recent data available at time of publication, Michigan Incident Crime Reporting (MICR).

^{**}Most recent data available at time of publication, Federal Bureau of Investigation (FBI).



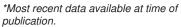
County	Motor Vehicle Thefts FY16*
Wayne	11,177
Macomb	1,461
Oakland	1,185
Kent	642
Genesee	606
Remainder of the State	3,724
Total Motor Vehicle Thefts	18,795

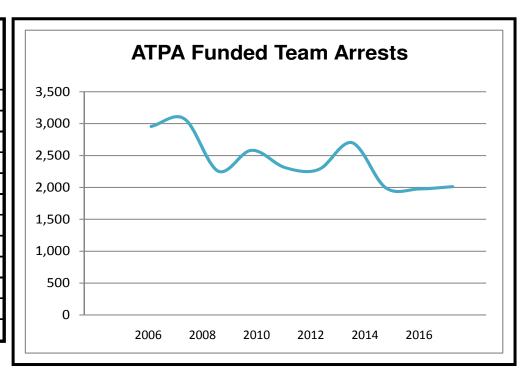
^{*}Most recent data available at time of publication, MICR.

ATPA Teams Motor Vehicle Theft Data

Auto thefts have declined nationwide as newer vehicles utilize high-tech anti-theft devices making them harder to steal. Anti-theft devices include smart keys containing computer chips needed to start the vehicle, kill switches, and devices that disable starters. Simultaneously, auto theft arrest rates have also declined, while the recovery value of stolen vehicles has risen. Due to these trends, carjacking and fraud cases have been on the rise.

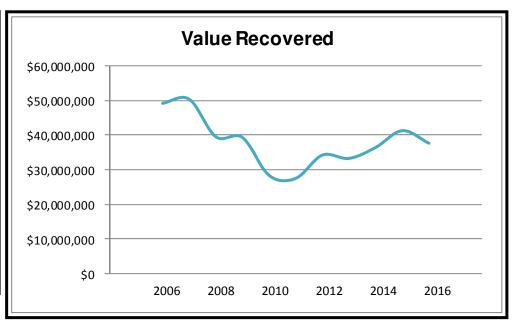
	ATPA
Year	Funded Team
	Arrests*
2006	2,957
2007	3,073
2008	2,256
2009	2,583
2010	2,311
2011	2,281
2012	2,701
2013	1,996
2014	1,976
2015	2,012
2016	1,819
Totals	25,965





Year	Value Recovered*
2006	\$49,220,230
2007	\$50,391,560
2008	\$39,541,465
2009	\$39,316,557
2010	\$28,370,280
2011	\$27,508,471
2012	\$34,246,620
2013	\$33,278,814
2014	\$36,444,712
2015	\$41,299,501
2016	\$37,671,815
Totals	\$417,290,025

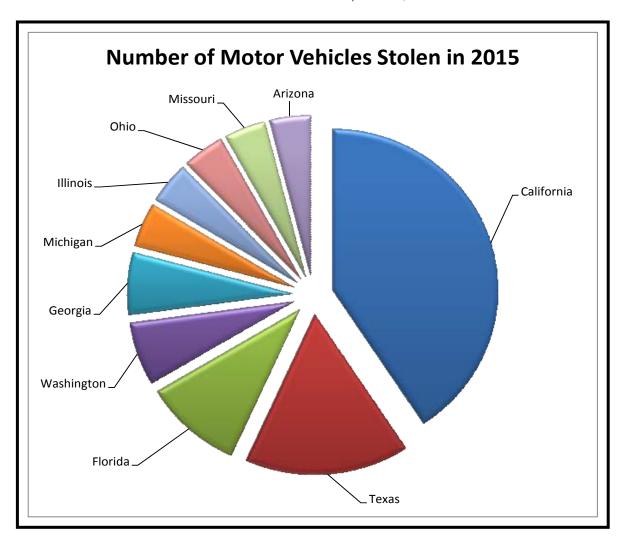
^{*}Most recent data available at time of publication.



Top Ten States for Motor Vehicle Theft

	State	Number of Motor Vehicles Stolen in 2015*
1	California	170,993
2	Texas	67,485
3	Florida	40,661
4	Washington	26,867
5	Georgia	26,482
6	Michigan	18,795
7	Illinois	17,652
8	Ohio	17,229
9	Missouri	16,999
10	Arizona	16,785

^{*}Most recent data available at time of publication, FBI.



Top Ten Most Stolen Motor Vehicles in 2015

	United States*	Michigan*
1.	1996 Honda Accord	2008 Chevrolet Impala
2.	1998 Honda Civic	1999 Chevrolet Pickup
3.	2006 Ford Pickup	2006 Ford Pickup
4.	2004 Chevrolet Pickup	2003 Dodge Caravan
5.	2014 Toyota Camry	2015 Dodge Charger
6.	2001 Dodge Pickup	2007 Chevrolet Trailblazer
7.	2014 Toyota Corolla	2013 Chevrolet Malibu
8.	2015 Nissan Altima	2004 Pontiac Grand Prix
9.	2002 Dodge Caravan	2000 Jeep Cherokee/Grand Cherokee
10.	2008 Chevrolet Impala	2014 Ford Fusion

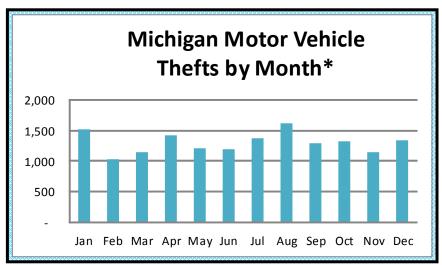
^{*}Most recent data available at time of publication, National Insurance Crime Bureau.

Michigan Motor Vehicle Thefts by Month*		
Jan	1,519	
Feb	1,027	
Mar	1,151	
Apr	1,424	
May	1,216	
Jun	1,192	
Jul	1,367	
Aug	1,624	
Sep	1,296	
Oct	1,329	
Nov	1,147	
Dec	1,343	

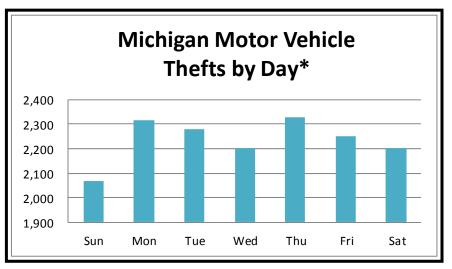
*Most recent data available at time of publication, MICR.

Michigan Motor Vehicle Thefts by Day*			
Sun	2,068		
Mon	2,317		
Tue	2,279		
Wed	2,203		
Thu	2,327		
Fri	2,250		
Sat	2,201		

^{*}Most recent data available at time of publication, MICR.



*Most recent data available at time of publication, MICR.



^{*}Most recent data available at time of publication, MICR.

ATPA Success Stories

A.C.T.I.O.N., Detroit

In August 2016, Officer Dan Kolar, a Grosse Pointe Park police officer assigned to the A.C.T.I.O.N. auto theft team, was recognized with a State of Michigan Senate Special Tribute, courtesy of Sen. Steven Bieda.

Officer Kolar was recognized for the arrest of a Hazel Park man who was charged with assault with intent to murder in March 2016. Officer Kolar's intervention saved a woman's life.



G.A.I.N., Genesee County



G.A.I.N. detectives began an investigation into an unknown suspect stealing brand new pickup trucks off the General Motors (GM) parking lot in the City of Flint. Several months later, the Flint Police Department investigated a hit and run crash involving a brand new 2016 Chevrolet LTZ Duramax pickup truck, which was later determined to be stolen from the GM parking lot. At the same time, a neighboring police department became involved in a high-speed pursuit with a brand new pickup truck; however, the chase was terminated.


Investigators later identified a suspect, who confessed to stealing five 2016 high-end pickup trucks from the GM parking lot in Flint. The suspect also admitted to being involved in a high-speed chase with the Burton Police Department and a hit and run which left a pedestrian in critical condition.

Total recovery value of the trucks involved was over \$290,000.

S.E.A.T.T., Detroit

S.E.A.T.T. received information about six 2016 Ford Mustangs that had been stolen from the Ford Woodhaven plant. A lead was developed from a previous investigation involving multiple vehicle thefts from the same plant. During the investigation, two new Ford Mustangs were found partially hidden under tarps in the backyard of a suspect's home. Working with Ford Security and Detroit Police Department Special Operations, officers developed enough information for the authorization of a search warrant.

Officers recovered two Mustangs in one location and a third Mustang nearby; all confirmed stolen from the Woodhaven plant. Witnesses identified the person that parked the vehicle on the street as the owner of the residence, who parked it there while officers were searching his home. Total recovery was valued at \$165,000.



ATPA Success Stories



S.E.A.T.T., Detroit

S.E.A.T.T. received information on a 2016 BMW that had been stolen from a Washtenaw County car dealership. The investigation revealed that the suspect had swapped keys during a showroom visit, returned to the dealership, and then stole the vehicle. Utilizing GPS, the BMW was located and recovered, along with a stolen Ford Fusion, and the suspect was arrested. During interrogation, information was obtained and a search warrant was executed resulting in the recovery of two additional stolen vehicles and ten sets of suspected stolen wheels/tires. The total recovery value exceeded \$120,000.

S.E.A.T.T. also discovered evidence of an identity theft/credit card fraud operation from which officers seized numerous blank credit and gift cards, an embossing machine, and a large quantity of other evidence connected to the operation.

MAVTI, Statewide

MAVTI is an ATPA-funded non-profit organization consisting of law enforcement, insurance representatives, and others committed to fighting auto theft and fraud in Michigan. MAVTI provides extensive training programs that address all aspects of vehicle theft and fraud, including but not limited to, investigative techniques, statewide trends, and legal updates. MAVTI recently conducted hands-on auto theft training for the Michigan State Police 131st Trooper Recruit School.



IF INX2 IF OIL #125

O.C.A.T., Oakland County

O.C.A.T. investigated a chop shop, recovering several stolen items which included vehicles, boats, trailers, and snowmobiles. During the investigation, a confidential informant provided information on additional cases surrounding Pontiac.

The information received led to the recovery of several re-tagged vehicles and other stolen equipment which had ties to both northern Michigan and other states. O.C.A.T. was able to connect a multitude of suspects involved in the criminal enterprise and recovered ten re-tagged vehicles. The recoveries were over \$100,000 with several warrants and arrests processed.

ATPA Public Relations

ATPA teams, as well as police officials, rely on the cooperation of community members to provide information about auto theft-related crimes in their neighborhoods. ATPA teams work diligently to build relationships with the communities they serve. In addition, at public events, ATPA staff members were able to share information on how to keep vehicles and valuables safe from thieves.



General Motors (GM) River Days, Detroit, June 24-26, 2016

ATPA staff, equipped with the GM police display vehicle, participated in the GM River Days festival along Detroit's riverfront. The ATPA booth was centrally located and received significant traffic thanks to many promotional giveaway items and photo opportunities. The organizers of the event estimated more than 140,000 people attended the event.

Back to the Bricks, Flint, June 9-14, 2016

ATPA staff also participated in the Back to the Bricks, Flint's annual outdoor auto show event. ATPA staff handed out promotional items and spoke to car enthusiasts about what they can do to keep their vehicles and vehicle accessories safe from thieves. Festival organizers estimated more than 500,000 people attended the three-day event.





Lock It or Lose It

The ATPA implemented the Lock It or Lose It campaign and asked for participation and support from funded teams to promote the effort. The Lock It or Lose It campaign reinforces the importance of locking doors and preventing motor vehicle theft.

The ATPA hopes this important effort helps to continue the decrease in motor vehicle theft.



REMOVE Your Valuables
LOCK Your Vehicle

In the United States, a motor vehicle is stolen every 44 seconds.

Nearly half of vehicle theft is the result of driver error such as leaving a key in the ignition or a door unlocked. An unlocked door or open window is an easy target for thieves.

The estimated total value of vehicles stolen nationwide each year exceeds \$4.3 billion.

Only half of vehicles reported stolen are recovered.

This message is brought to you by the Michigan Auto Theft Prevention Authority. Learn more at www.michigan.gov/ATPA.



LOCK IT OR LOSE IT

Tips for keeping your vehicle and valuables safe:

Always close windows, lock doors and take the key with you.

Never leave your vehicle unattended while running.

Park in a garage, if available. Lock both the car and garage.

Don't leave your car keys unattended, especially in an easily accessible area.

Keep vehicle registration and proof of insurance on you; don't leave these documents in your glove compartment.

Always park in well-lit areas.

Never leave valuables or packages in your vehicle, especially where they can be seen. Put them in the trunk, if necessary.

Report suspicious activity to law enforcement.







What to Know When Buying or Selling a Motor Vehicle

PRIVATE SALE

- Ask for the purchaser's driver's license to fully complete the purchaser's section of the title and copy the information onto a separate receipt form for you.
- Fill in the actual vehicle mileage box and the sales price line before you sign the title. If the purchaser presents a bank money order or cashier's check, go to that financial institution and cash it before releasing the vehicle title.
- Never agree to meet the purchaser at a remote location after normal business hours.
- Conduct the vehicle sale inside a Secretary of State office. They have records on all drivers, and can help you
 identify the purchaser.

PRIVATE PURCHASE

- Be suspicious of any deal that seems "too good to be true".
- Make sure the title and registration match the name and address of the seller. Ask the seller for their cell phone and land line numbers.
- Ask the seller for their driver's license and write down their license number.
- Ensure the VIN plate looks original and the rivets that secure the plate have not been tampered with.
- Match the VIN on the dash with the VIN on the registration, title, and federal safety sticker on the driver's door.
- Check the issue date on the vehicle's registration and title. If either were issued recently, ask the seller why.
- Complete the vehicle purchase inside a Secretary of State office. They can identify counterfeit registrations and titles.
- For a modest fee, you can find information about a vehicle's history from an online service.





FLOOD DAMAGE IDENTIFIERS

Over the last several years, many cars have been damaged by severe floods across the county. Here are a few ways to identify a flood damaged vehicle:

- Stain marks, rust, mildew, sand, or silt under the floorboard carpet.
- Dried mud under the dashboard, behind wiring harnesses, and in alternator crevices. Rust on screws in the
 console and other areas where water normally would not reach. Rust and water residue in the electrical wiring
 system.
- · Anything unusual in the vehicle's title history.

Additional information can be found at www.nicb.org.

Insurance Companies Assessments Received in 2016

(The following schedule represents 2015 assessments, which are based on the number of earned car years of insured vehicles in 2015, providing no-fault personal injury protection. The assessments were due April 1, 2016.)

State Farm Mutual Automobile Inc. Co. 540,7771.47 56		Name of Company	ATPA Assessment		Name of Company	ATPA Assessment
Both	1	-		64	· <i>'</i>	\$5,376.00
Description of the Company of the						\$5,000.00
Borgesseve Marathen Ins. Co. 555,271.10 57 Tall Ins. Co. 5.5. Borner Startes Growing From Start Co. 531,207.29 58 Control Lake Growing From Co. 5.3. Borner Startes Growing From Co. 531,207.29 59 21 Century Abrantage Ins. Co. 5.3. Borner Startes Growing From Co. 534,367.00 57 57 57 57 57 57 57						\$4,741.00
Autonometry Comment						\$4,060.00
Security						\$3,504.00
Fam Bureau General Ins. Co.						\$2,975.00
B. Auto Chine Group Ins. Co. \$243,601.2 2 Ancerome Ins. Co. \$234,801.2 2 Ancerome Ins. Co. \$234,801.2 2 Ancerome Ins. Co. \$23,801.2						\$2,899.79
Description Color						\$2,428.00
10 Progressive Michigan Iss. Co. \$322,975.2 31 Section North America Ins. Co. \$134,750.00 12 Annexis Ins. Co. \$134,750.00 13 Annexis Ins. Co. \$132,286.00 75 Annexis Ins. Co. \$132,286.00 76 Annexis Ins. Co. \$132,286.00 78 Annexis Ins. Co. \$15,286.00 78 An		,				\$2,107.00
15 Transferrantiff Mutual Int. Co. \$346,730.07 \$7 Arrayeters Indemnity Co. \$5.1 \$3.1 \$3.2 \$4.5 \$3.2 \$4.5 \$3.2 \$4.5 \$3.3 \$3.2 \$4.5 \$3.3						\$2,012.00
12 Gene Indemnity Co.						
13 Mc General Ins. Co. 512,240.00 76 USA Underwriters 51,						\$1,947.00 \$1,689.00
Section Sect						
Securation Sec						\$1,671.00
15 Auto-Owners Ins. Co. \$102,924.00 79 Bankers Standard Ins. Co. \$1. 16 Farmers Ins. Exchange \$58,665.00 80 21st Century Centennial Ins. Co. \$5. 17 Sarmers Ins. Exchange \$58,665.00 \$87,315.00 \$1. 18 Farmort Ins. Co. \$78,715.00 \$87,715.00 \$8. 19 Safeco Ins. Co. \$11,000 \$1. 19 Safeco Ins. Co. \$1. 19 Safeco Ins. Co. \$1. 10 Safeco Ins. Co. \$1. 10 Safeco Ins. Co. \$1. 11 Safeco Ins. Co. \$1. 12 Sarm Bureau Mutbal Ins. Co. \$1. 12 Sarm Bureau Mutbal Ins. Co. \$1. 13 Safeco Ins. Co. \$1. 14 Safeco Ins. Co. \$1. 15 Safeco Ins. Co. \$1. 15 Safeco Ins. Co. \$1. 15 Safeco Ins. Co. \$1. 16 Safeco Ins. Co. \$1. 17 Safeco Ins. Co. \$1. 18 Safeco Ins. Co. \$1. 19 Metropolita Group Property & Casualty Ins. Co. \$1. 19 Metropolita Group Property & Casualty Ins. Co. \$1. 10 Safeco Ins. Co. \$1. 10 Metropolita Group Property & Casualty Ins. Co. \$1. 10 Metropolita Group Property & Casualty Ins. Co. \$1. 10 Metropolita Group Property & Casualty Ins. Co. \$1. 10 Metropolita Group Property & Casualty Ins. Co. \$1. 10 Metropolita Group Property & Casualty Ins. Co. \$1. 11 Safeco Ins. Corporation \$1. 12 Metropolita Group Property & Casualty Ins. Co. \$1. 13 Metropolita Group Property & Casualty Ins. Co. \$1. 14 Metropolita Ins. Co. \$1. 15 Metropolita Group Property & Casualty Ins. Co. \$1. 16 Metropolita Group Property & Casualty Ins. Co. \$1. 17 Metropolita Group Property & Casualty Ins. Co. \$1. 18 Metropolita Group Property & Casualty Ins. Co. \$1. 19 Metropolita Group Property & Casualty Ins. Co. \$1. 10 Metropolita Group Property & Casualty Ins. Co. \$1. 10 Metropolita Group Property & Casualty Ins. Co. \$1.						\$1,537.00
17 Serimens Inst. Exchange						\$1,439.00
Section Sect						\$1,364.00
Separate Ins. Co. Sepa		•				\$1,231.00
Separation Sep						\$971.00
13 Trumbullins, Co. 566,773.00 84 National Interstate Ins. Co. of Hawaii 5 5 5 5 5 5 5 5 5						\$903.00
22 Farm Bureau Mutual Ins. Co. of Michigan \$64,499.20 85 American Select Ins. Co. \$					ì	\$775.00
23 United Services Automobile Assoc. \$62,511.00 \$61,602.00 \$7 24 Issurance Property & Casualty Ins. Co. \$51,602.00 \$7 25 IThe Cincinnati Ins. Co. \$55,405.00 \$87 25 IThe Cincinnati Ins. Co. \$53,682.00 \$7 25 IUSP roperty Casualty Ins. Co. \$53,682.00 \$9 26 IUSP roperty Casualty Ins. Co. \$48,792.00 \$9 27 IUSP roperty Casualty Ins. Co. \$48,792.00 \$9 28 MIC General Ins. Corporation \$45,052.00 \$1 29 Metropolitan Group Property & Casualty Ins. Co. \$44,193.00 \$9 29 Metropolitan Group Property & Casualty Ins. Co. \$44,193.00 \$9 20 Horace Mann Ins. Co. \$5 21 Alistate Ins. Co. \$33,771.00 \$9 Horace Mann Ins. Co. \$5 23 Westfield Ins. Co. \$33,771.00 \$9 Horace Mann Ins. Co. \$5 24 Westfield Ins. Co. \$33,771.00 \$9 Horace Mann Ins. Co. \$5 25 Westfield Ins. Co. \$33,741.00 \$9 Metropolitan Property & Casualty Ins. Co. \$5 26 Westfield Ins. Co. \$33,741.00 \$9 Metropolitan Property & Casualty Ins. Co. \$5 27 Westfield Ins. Co. \$33,741.00 \$9 Metropolitan Property & Casualty Ins. Co. \$5 28 Westfield Ins. Co. \$33,741.00 \$9 Metropolitan Property & Casualty Ins. Co. \$5 28 Westfield Ins. Co. \$34,750.00 \$9 Foreign Casualty Ins. Co. \$6 Travelers Casualty Ins. Co. \$6 \$6 Travelers Casualty Ins. Co. \$6 Travelers Casualty Ins. Co. \$6 Travelers Indemnity Co. \$7 \$6 Travelers Indemnity Co. \$6 Tr						\$709.29
24 Esurance Property & Casualty Ins. Co. \$61,602.00 87 Secura Ins., A Mutual Co. \$ \$ \$ \$ \$ \$ \$ \$ \$						\$685.00
25 The Cincinnati Ins. Co. \$55,405.00 88 Hartford Accident & Indemnity Co. \$5						\$663.00
26 Liberty Mutual Fire Ins. Co.					·	\$623.00
27 IDS Property Casualty Ins. Co. \$48,792.00 90 Merastar Ins. Co. \$5 \$29 Metropolitan Group Property & Casualty Ins. Co. \$40,03.00 \$20 Metropolitan Group Property & Casualty Ins. Co. \$38,705.00 \$31 Allstate Ins. Co. \$37,771.00 \$32 Mestrage Ins. Co. \$37,771.00 \$32 Mestrage Ins. Co. \$33,940.90 \$34 Metropolitan Property & Casualty Ins. Co. \$5 \$33,940.90 \$34 Metropolitan Property & Casualty Ins. Co. \$5 \$33,940.90 \$34 Metropolitan Property & Casualty Ins. Co. \$5 \$33,940.90 \$34 Metropolitan Property & Casualty Ins. Co. \$6 \$33,940.90 \$34 Metropolitan Property & Casualty Ins. Co. \$6 \$6 Metropolitan Property & Casualty Ins. Co. \$6 \$6 Metropolitan Property & Casualty Ins. Co. \$6 \$6 Metropolitan Property & Casualty Ins. Co. \$6 Metropolitan Property & Casualty Ins. Co. \$6 Metropolitan Property & Casualty Ins. Co. \$7 Travelers Indemnity Co. \$7 Travel			. ,			\$604.00
28 MIC General Ins. Corporation \$45,052.00 39 Metropolitan Group Property & Casualty Ins. Co. \$44,103.00 39 Metropolitan Group Property & Casualty Ins. Co. \$33,771.00 32 Mestfield Ins. Co. \$33,771.00 32 Mestfield Ins. Co. \$33,771.00 35 Star Ins. Co. \$5 Star Ins. Co. \$6 Star Ins. Co. \$6 Star Ins. Co. \$7 Tavelers Gasualty Ins. Co. of America \$5 Star Ins. Co. \$7 Tavelers Indemnity Co. \$8 Tavelers Indemnity Co. \$9 Pacific Indemnity Ins. Co. \$9 Pacific Indemnity Co. \$9 Pacific Indemnity Co		Liberty Mutual Fire Ins. Co.			Ironshore Indemnity Inc.	\$572.00
29 Metropolitan Group Property & Casualty Ins. Co. \$44,103.00 30 Recompass Indemnity Co. \$38,705.00 31 Allstate Ins. Co. \$33,705.00 32 Westfield Ins. Co. \$33,744.00 33 Allstate Ins. Co. \$33,744.00 34 The American Ins. Co. \$5 \$5 Star Ins. Co. \$5 Star Ins. Co. \$5 Star Ins. Co. \$6 Tavelers Casualty Ins. Co. \$6 Tavelers Indemnity Co. \$6						\$531.00
Sample S		,				\$513.00
31 Alistate Ins. Co. \$37,771.00 32 Westfield Ins. Co. \$53,044.00 55 33,044.00 57 34 34 34 34 34 34 34 3	29			92	Horace Mann Ins. Co.	\$509.40
32 Westfield Ins. Co. \$33,944.00 \$33,944.00 \$33,033.09 \$5 tar ins. Co. of America \$5 30,330.94 \$34 Michigan Ins. Co. \$28,886.37 \$35 Hastings Mutual Ins. \$28,413.00 \$36 Grange Ins. Co. of Michigan \$27,7920.00 \$95 Standard Fire Ins. Co. \$37 Auto Club Ins. Assoc. \$27,659.74 \$38 AMCO Ins. Co. \$326,938.08 \$39 Property & Casualty Ins. Co. \$42,257.00 \$100 Travelers Indemnity Co. \$5 40 Wolverine Mutual Ins. Co. \$22,410.00 \$22,4257.00 \$100 United States Lability Ins. Co. \$5 41,000 United States Lability Ins. Co. \$6 40 Wolverine Mutual Ins. Co. \$11,790.00 United States Lability Ins. Co. \$6 40 Wolverine Mutual Ins. Co. \$11,493.40 United States Lability Ins. Co. \$6 40 Wolverine Mutual Ins. Co. \$11,493.40 United States Lability Ins. Co. \$6 40 Wolverine Mutual Ins. Co. \$11,493.40 United States Lability Ins. Co. \$11,493.	_	Encompass Indemnity Co.				\$502.00
33 Citizens Ins. Co. of America \$30,330.96 34 Michigan Ins. Co. \$238,886.37 37 Travelers Casualty Ins. Co. \$5 Standard Fire Ins. Co. \$5 Standard Fire Ins. Co. \$5 Standard Fire Ins. Co. \$6 Standard Fire Ins. Co. \$6 Standard Fire Ins. Co. \$7 Standard Fire Ins. Co. \$7 Standard Fire Ins. Co. \$8 Standard Fire Ins. Co. \$8 Standard Fire Ins. Co. \$8 Standard Fire Ins. Co. \$9 Federal Ins. Co. \$9 Federal Ins. Co. \$9 Federal Ins. Co. \$1 Standard Fire Ins. Co. \$1 Standard Fire Ins. Co. \$2 Standard Fire Ins. Co. \$2 Standard Fire Ins. Co. \$2 Standard Fire Ins. Co. \$1 Standard Fire Ins. Co. \$2 Standard Fire	31	Allstate Ins. Co.	\$37,771.00	94	The American Ins. Co	\$446.00
34 Michigan Ins. Co. \$28,886.37 \$35 Hastings Mutual Ins. \$28,413.00 \$98 Standard Fire Ins. Co. \$98 Stand						\$273.00
35 Hastings Mutual ins.	-				'	\$268.00
36 Grange Ins. Co. of Michigan \$27,920.00 \$37 Auto Club Ins. Assoc. \$27,659.74 \$100 Travelers Indemnity Co. of CT \$38 AMCO Ins. Co. \$22,659.74 \$101 Pennsylvania Lumbermens Mutual Ins. Co. \$24,257.00 \$102 Charter Oak Fire Ins. Co. \$58,330.00 \$104 United States Liability Ins. Co. \$58,330.00 \$104 United States Liability Ins. Co. \$58,330.00 \$105 Pacific Indemnity Co. \$58,358.00 \$104 United States Liability Ins. Co. \$58,358.00 \$58,350.00 \$59,6784.44 \$59,679ett, & \$60,60 \$50,60						\$265.00
37 Auto Club Ins. Assoc. \$27,659.74		-				\$256.00
38 AMCO Ins. Co. \$26,938.08 39 Property & Casualty Ins. Co. of Hartford \$24,257.00 102 Charter Oak Fire Ins. Co. \$5						\$254.00
39 Property & Casualty Ins. Co. of Hartford \$24,257.00 102 Charter Oak Fire Ins. Co. \$5 \$6 \$6 \$6 \$7 \$8 \$1 \$1 \$1 \$1 \$1 \$1 \$1						\$208.00
40 Wolverine Mutual Ins. Co. \$23,741.00 41 Allstate Fire & Casualty Ins. Co. \$21,922.00 42 Titan Indemnity Co. \$21,212.00 43 Michigan Millers Mutual Ins. Co. \$17,900.00 44 Nationwide Mutual Fire Ins. Co. \$17,900.00 45 Bristol West Preferred Ins. Co. \$16,698.00 46 Everest National Ins. Co. \$15,261.47 47 Foremost Ins. Co. Grand Rapids, Michigan \$14,653.00 48 Teachers Ins. Co. \$12,287.00 50 Esurance Ins. Co. \$11,577.00 51 Central Mutual Ins. Co. \$10,203.00 52 Allied Property & Casualty Ins. Co. \$9,482.67 53 Amica Mutual Ins. Co. \$9,482.67 54 Est Century Premier Ins. Co. \$8,335.00 55 State Automobile Mutual Ins. Co. \$8,335.00 56 Hartford Ins. Co. of the Midwest \$7,508.00 57 National General Ins. Co. \$7,135.15 50 Pinaledphia Indemnity Ins. Co. \$7,135.15 56 Pinaledphia Indemnity Ins. Co. \$8,362.00 57 National General Ins. Co. \$8,362.00 58 Secura Supreme Ins. Co. \$7,135.15 50 Philadelphia Indemnity Ins.						\$185.00
41 Allstate Fire & Casualty Ins. Co. \$21,922.00 42 Titan Indemnity Co. \$21,121.00 43 Michigan Millers Mutual Ins. Co. \$17,900.00 44 Nationwide Mutual Fire Ins. Co. \$17,384.70 45 Bristol West Preferred Ins. Co. \$16,698.00 46 Everst National Ins. Co. \$15,261.47 47 Foremost Ins. Co. Grand Rapids, Michigan \$14,563.00 48 Teachers Ins. Co. \$12,387.00 50 Esurance Ins. Co. \$11,577.00 51 Central Mutual Ins. Co. \$9,452.67 52 Allied Property & Casualty Ins. Co. \$9,452.67 53 Amica Mutual Ins. Co. \$9,482.00 55 State Automobile Mutual Ins. Co. \$9,352.67 56 Hartford Ins. Co. of the Midwest \$7,508.00 57 National General Ins. Co. \$7,440.00 58 Secura Supreme Ins. Co. \$7,135.15 59 Orthern Mutual Ins. Co. \$7,335.15 60 Philadelphia Indemnity Ins. Co. \$5,633.00 62 Alig Property Casualty Co. \$5,633.00						\$154.00
42 Titan Indemnity Co. \$21,121.00 43 Michigan Millers Mutual Ins. Co. \$17,900.00 44 Nationwide Mutual Fire Ins. Co. \$17,384.70 45 Bristol West Preferred Ins. Co. \$16,6698.00 46 Everest National Ins. Co. \$11,261.47 47 Foremost Ins. Co. Grand Rapids, Michigan \$14,563.00 48 Teachers Ins. Co. \$12,453.40 49 Integon National Ins. Co. \$11,577.00 51 Central Mutual Ins. Co. \$11,577.00 52 Allied Property & Casualty Ins. Co. \$9,048.00 54 21st Century Premier Ins. Co. \$9,048.00 55 State Automobile Mutual Ins. Co. \$9,048.00 56 Hartford Ins. Co. \$7,444.00 57 National General Ins. Co. \$7,167.00 58 Secura Supreme Ins. Co. \$7,167.00 59 Northern Mutual Ins. Co. \$5,837.00 60 Philadelphia Indemnity Ins. Co. \$5,833.00 61 Mercury National Ins. Co. \$5,833.00 62 AlG Property Casualty Co. \$5,633.00 62 AlG Property Casualty Co. \$5,633.00 63 Michigan Millers Mutual Ins. Co. \$5,633.00 64 Mationwide Mutual Ins. Co. \$5,633.00 65 Paid General Ins. Co. \$5,633.00 66 Philadelphia Indemnity Ins. Co. \$5,633.00		Wolverine Mutual Ins. Co.				\$145.27
43 Michigan Millers Mutual Ins. Co. \$17,900.00 44 Nationwide Mutual Fire Ins. Co. \$17,384.70 45 Bristol West Preferred Ins. Co. \$16,698.00 46 Everest National Ins. Co. \$15,261.47 47 Foremost Ins. Co. Grand Rapids, Michigan \$14,563.00 48 Teachers Ins. Co. \$12,453.40 49 Integon National Ins. Co. \$12,387.00 50 Esurance Ins. Co. \$11,577.00 51 Central Mutual Ins. Co. \$10,203.00 52 Allied Property & Casualty Ins. Co. \$9,482.67 53 Amica Mutual Ins. Co. \$9,048.00 55 State Automobile Mutual Ins. Co. \$8,350.00 57 National General Ins. Co. \$7,167.00 59 Northern Mutual Ins. Co. \$7,135.15 50 Philadelphia Indemnity Ins. Co. \$6,978.44 61 Mercury National Ins. Co. \$5,837.00 62 AlG Property Casualty Co. \$5,633.00		·				\$128.00
44 Nationwide Mutual Fire Ins. Co. \$17,384.70 45 Bristol West Preferred Ins. Co. \$16,698.00 46 Everest National Ins. Co. \$15,261.47 47 Foremost Ins. Co. Grand Rapids, Michigan \$14,563.00 48 Teachers Ins. Co. \$12,387.00 49 Integon National Ins. Co. \$12,387.00 50 Esurace Ins. Co. \$11,577.00 51 Central Mutual Ins. Co. \$10,203.00 52 Allied Property & Casualty Ins. Co. \$9,452.67 53 Amica Mutual Ins. Co. \$9,482.00 55 State Automobile Mutual Ins. Co. \$8,362.00 57 National General Ins. Co. \$7,444.00 58 Secura Supreme Ins. Co. \$7,135.15 59 Northern Mutual Ins. Co. \$7,135.15 60 Philadelphia Indemnity Ins. Co. \$5,978.44 61 Mercury National Ins. Co. \$5,837.00 62 AlG Property Casualty Co. \$5,633.00	42	Titan Indemnity Co.		105	Pacific Indemnity Ins. Co.	\$100.00
45 Bristol West Preferred Ins. Co. \$16,698.00 46 Everest National Ins. Co. \$15,261.47 47 Foremost Ins. Co. Grand Rapids, Michigan \$14,563.00 48 Teachers Ins. Co. \$12,453.40 49 Integon National Ins. Co. \$12,387.00 50 Esurance Ins. Co. \$11,577.00 51 Central Mutual Ins. Co. \$10,203.00 52 Allied Property & Casualty Ins. Co. \$9,452.67 53 Amica Mutual Ins. Co. \$9,048.00 54 21st Century Premier Ins. Co. \$8,362.00 55 State Automobile Mutual Ins. Co. \$8,135.00 56 Hartford Underwriters Ins. Co. 57 National General Ins. Co. \$9,048.00 58 Secura Supreme Ins. Co. \$8,135.00 59 Northern Mutual Ins. Co. \$7,167.00 59 Northern Mutual Ins. Co. \$7,135.15 60 Philadelphia Indemnity Ins. Co. \$6,978.44 61 Mercury National Ins. Co. \$5,833.00 62 AlG Property Casualty Co. \$5,633.00	43	Michigan Millers Mutual Ins. Co.		106		\$75.00
46 Everest National Ins. Co. \$15,261.47 47 Foremost Ins. Co. Grand Rapids, Michigan \$14,563.00 48 Teachers Ins. Co. \$12,453.40 49 Integon National Ins. Co. \$12,387.00 50 Esurance Ins. Co. \$11,577.00 51 Central Mutual Ins. Co. \$10,203.00 52 Allied Property & Casualty Ins. Co. \$9,452.67 53 Amica Mutual Ins. Co. \$9,048.00 54 21st Century Premier Ins. Co. \$8,362.00 55 State Automobile Mutual Ins. Co. \$8,352.00 56 Hartford Ins. Co. of the Midwest \$7,508.00 57 National General Ins. Co. \$7,444.00 58 Secura Supreme Ins. Co. \$7,135.15 60 Philadelphia Indemnity Ins. Co. \$6,978.44 61 Mercury National Ins. Co. \$5,837.00 62 AlG Property Casualty Co. \$5,633.00	-					\$73.92
47 Foremost Ins. Co. Grand Rapids, Michigan \$14,563.00 48 Teachers Ins. Co. \$12,453.40 49 Integon National Ins. Co. \$12,387.00 50 Esurance Ins. Co. \$11,577.00 51 Central Mutual Ins. Co. \$10,203.00 52 Allied Property & Casualty Ins. Co. \$9,452.67 53 Amica Mutual Ins. Co. \$9,048.00 54 21st Century Premier Ins. Co. \$8,362.00 55 State Automobile Mutual Ins. Co. \$8,352.00 56 Hartford Ins. Co. of the Midwest \$7,508.00 57 National General Ins. Co. \$7,444.00 58 Secura Supreme Ins. Co. \$7,135.15 50 Philadelphia Indemnity Ins. Co. \$6,978.44 61 Mercury National Ins. Co. \$5,837.00 62 AlG Property Casualty Co. \$5,633.00				108		\$58.00
48 Teachers Ins. Co. \$12,453.40 49 Integon National Ins. Co. \$12,387.00 50 Esurance Ins. Co. \$11,577.00 51 Central Mutual Ins. Co. \$10,203.00 52 Allied Property & Casualty Ins. Co. \$9,452.67 53 Amica Mutual Ins. Co. \$9,048.00 54 21st Century Premier Ins. Co. \$8,362.00 55 State Automobile Mutual Ins. Co. \$8,135.00 56 Hartford Ins. Co. of the Midwest \$7,508.00 57 National General Ins. Co. \$7,444.00 58 Secura Supreme Ins. Co. \$7,167.00 59 Northern Mutual Ins. Co. \$7,135.15 60 Philadelphia Indemnity Ins. Co. \$6,978.44 61 Mercury National Ins. Co. \$5,837.00 62 AlG Property Casualty Co. \$5,633.00	46	Everest National Ins. Co.	\$15,261.47	109	Pacific Specialty Ins. Co.	\$58.00
49 Integon National Ins. Co. \$12,387.00 50 Esurance Ins. Co. \$11,577.00 51 Central Mutual Ins. Co. \$10,203.00 52 Allied Property & Casualty Ins. Co. \$9,452.67 53 Amica Mutual Ins. Co. \$9,048.00 54 21st Century Premier Ins. Co. \$8,362.00 55 State Automobile Mutual Ins. Co. \$8,135.00 56 Hartford Ins. Co. of the Midwest \$7,508.00 57 National General Ins. Co. \$7,444.00 58 Secura Supreme Ins. Co. \$7,167.00 59 Northern Mutual Ins. Co. \$7,135.15 60 Philadelphia Indemnity Ins. Co. \$6,978.44 61 Mercury National Ins. Co. \$5,837.00 62 AlG Property Casualty Co. \$5,633.00				110		\$53.00
50 Esurance Ins. Co. \$11,577.00 51 Central Mutual Ins. Co. \$10,203.00 52 Allied Property & Casualty Ins. Co. \$9,452.67 53 Amica Mutual Ins. Co. \$9,048.00 54 21st Century Premier Ins. Co. \$8,362.00 55 State Automobile Mutual Ins. Co. \$8,135.00 56 Hartford Ins. Co. of the Midwest \$7,508.00 57 National General Ins. Co. \$7,444.00 58 Secura Supreme Ins. Co. \$7,167.00 59 Northern Mutual Ins. Co. \$7,135.15 60 Philadelphia Indemnity Ins. Co. \$6,978.44 61 Mercury National Ins. Co. \$5,837.00 62 AlG Property Casualty Co. \$5,633.00	48	Teachers Ins. Co.	\$12,453.40			\$48.00
51 Central Mutual Ins. Co. \$10,203.00 52 Allied Property & Casualty Ins. Co. \$9,452.67 53 Amica Mutual Ins. Co. \$9,048.00 54 21st Century Premier Ins. Co. \$8,362.00 55 State Automobile Mutual Ins. Co. \$8,135.00 56 Hartford Ins. Co. of the Midwest \$7,508.00 57 National General Ins. Co. \$7,444.00 58 Secura Supreme Ins. Co. \$7,167.00 59 Northern Mutual Ins. Co. \$7,135.15 60 Philadelphia Indemnity Ins. Co. \$6,978.44 61 Mercury National Ins. Co. \$5,837.00 62 AlG Property Casualty Co. \$5,633.00		Integon National Ins. Co.		112	Depositors Ins. Co.	\$41.52
52 Allied Property & Casualty Ins. Co. \$9,452.67 53 Amica Mutual Ins. Co. \$9,048.00 54 21st Century Premier Ins. Co. \$8,362.00 55 State Automobile Mutual Ins. Co. \$8,315.00 56 Hartford Ins. Co. of the Midwest \$7,508.00 57 National General Ins. Co. \$7,444.00 58 Secura Supreme Ins. Co. \$7,167.00 59 Northern Mutual Ins. Co. \$7,135.15 60 Philadelphia Indemnity Ins. Co. \$6,978.44 61 Mercury National Ins. Co. \$5,837.00 62 AlG Property Casualty Co. \$5,633.00	50	Esurance Ins. Co.	\$11,577.00	113	Pharmacists Mutual Ins. Co.	\$37.00
53 Amica Mutual Ins. Co. \$9,048.00 54 21st Century Premier Ins. Co. \$8,362.00 55 State Automobile Mutual Ins. Co. \$8,135.00 56 Hartford Ins. Co. of the Midwest \$7,508.00 57 National General Ins. Co. \$7,444.00 58 Secura Supreme Ins. Co. \$7,167.00 59 Northern Mutual Ins. Co. \$7,135.15 60 Philadelphia Indemnity Ins. Co. \$6,978.44 61 Mercury National Ins. Co. \$5,837.00 62 AlG Property Casualty Co. \$5,633.00	51	Central Mutual Ins. Co.	\$10,203.00	114	Allstate Indemnity Co.	\$36.00
54 21st Century Premier Ins. Co. \$8,362.00 55 State Automobile Mutual Ins. Co. \$8,135.00 56 Hartford Ins. Co. of the Midwest \$7,508.00 57 National General Ins. Co. \$7,444.00 58 Secura Supreme Ins. Co. \$7,167.00 59 Northern Mutual Ins. Co. \$7,135.15 60 Philadelphia Indemnity Ins. Co. \$6,978.44 61 Mercury National Ins. Co. \$5,837.00 62 AIG Property Casualty Co. \$5,633.00	52	Allied Property & Casualty Ins. Co.	\$9,452.67	115	Metropolitan General Ins. Co.	\$21.00
55 State Automobile Mutual Ins. Co. \$8,135.00 56 Hartford Ins. Co. of the Midwest \$7,508.00 57 National General Ins. Co. \$7,444.00 58 Secura Supreme Ins. Co. \$7,167.00 59 Northern Mutual Ins. Co. \$7,135.15 60 Philadelphia Indemnity Ins. Co. \$6,978.44 61 Mercury National Ins. Co. \$5,837.00 62 AlG Property Casualty Co. \$5,633.00	53	Amica Mutual Ins. Co.	\$9,048.00	116	StarStone National Ins. Co.	\$14.00
56 Hartford Ins. Co. of the Midwest \$7,508.00 57 National General Ins. Co. \$7,444.00 58 Secura Supreme Ins. Co. \$7,167.00 59 Northern Mutual Ins. Co. \$7,135.15 60 Philadelphia Indemnity Ins. Co. \$6,978.44 61 Mercury National Ins. Co. \$5,837.00 62 AIG Property Casualty Co. \$5,633.00	54	21st Century Premier Ins. Co.	\$8,362.00	117	St. Paul Fire And Marine Ins. Co.	\$13.00
57 National General Ins. Co.\$7,444.00120 Pennsylvania Manufacturers Indemnity Co.58 Secura Supreme Ins. Co.\$7,167.00121 The First Liberty Ins. Co.59 Northern Mutual Ins. Co.\$7,135.15122 Horace Mann Property & Casualty Ins. Co.60 Philadelphia Indemnity Ins. Co.\$6,978.44123 Hartford Casualty Ins. Co.61 Mercury National Ins. Co.\$5,837.00124 Manufacturers Alliance Ins. Co.62 AlG Property Casualty Co.\$5,633.00125 Great American Ins. Group	55	State Automobile Mutual Ins. Co.	\$8,135.00	118	Vigilant Ins. Co.	\$12.00
58Secura Supreme Ins. Co.\$7,167.00121The First Liberty Ins. Co.59Northern Mutual Ins. Co.\$7,135.15122Horace Mann Property & Casualty Ins. Co.60Philadelphia Indemnity Ins. Co.\$6,978.44123Hartford Casualty Ins. Co.61Mercury National Ins. Co.\$5,837.00124Manufacturers Alliance Ins. Co.62AIG Property Casualty Co.\$5,633.00125Great American Ins. Group	56	Hartford Ins. Co. of the Midwest	\$7,508.00	119	Security National Ins. Co.	\$9.00
59Northern Mutual Ins. Co.\$7,135.15122Horace Mann Property & Casualty Ins. Co.60Philadelphia Indemnity Ins. Co.\$6,978.44123Hartford Casualty Ins. Co.61Mercury National Ins. Co.\$5,837.00124Manufacturers Alliance Ins. Co.62AIG Property Casualty Co.\$5,633.00125Great American Ins. Group	57	National General Ins. Co.	\$7,444.00	120	Pennsylvania Manufacturers Indemnity Co.	\$8.00
60 Philadelphia Indemnity Ins. Co. \$6,978.44 123 Hartford Casualty Ins. Co. 124 Manufacturers Alliance Ins. Co. 125 Great American Ins. Group	58	Secura Supreme Ins. Co.	\$7,167.00	121	The First Liberty Ins. Co.	\$5.00
61 Mercury National Ins. Co. \$5,837.00 124 Manufacturers Alliance Ins. Co. 62 AIG Property Casualty Co. \$5,633.00 125 Great American Ins. Group	59	Northern Mutual Ins. Co.	\$7,135.15	122	Horace Mann Property & Casualty Ins. Co.	\$3.50
62 AIG Property Casualty Co. \$5,633.00 125 Great American Ins. Group	60	Philadelphia Indemnity Ins. Co.	\$6,978.44	123	Hartford Casualty Ins. Co.	\$3.00
	61	Mercury National Ins. Co.	\$5,837.00	124	Manufacturers Alliance Ins. Co.	\$2.00
63 Metropolitan Direct Property & Casualty Ins. Co. \$5,403.00 Grand Total \$6,384,6	62	AIG Property Casualty Co.	\$5,633.00	125	Great American Ins. Group	\$1.00
	63	Metropolitan Direct Property & Casualty Ins. Co.	\$5,403.00		Grand Tota	\$6,384,606.06



This report of the Michigan Automobile Theft Prevention Authority is published as required by Public Act 174 of 1992. Not Paid For With State General Purpose Funds.